# REACH-IN FREEZER (0°F)

# Model: 2FSENHD

Natural Refrigerant R-290 Model

## 2-Section Slim Line Reach-In Freezer with Half Doors

**2FSENHD** - Stainless steel front, aluminum end panels and interior **2FSENSAHD** - Stainless steel exterior, aluminum interior **2FSENSSHD** - Stainless steel exterior and interior



### **Options and Accessories**

(upcharge and lead	d times may apply)	
Stainless steel case back	Shallow depth (consult factory)	
Additional epoxy coated steel shelves	Full door(s)	
Chrome or stainless steel shelves	Rehinging of doors (consult factory)	
Adjustable legs	Correctional Facility Options	
Custom laminates	One way security screws	
Special electrical requirements (consult factory)	Locking hasp (lock not included)	
	Stainless steel mesh cover	
	Coverless hinges	

Consult factory for other model configurations, options and accessories.





Project Name:		
Model Specified:		
Location:		
Item No:	Quantity:	
AIA #:	SIS #:	

## **Standard Model Features**

#### **REFRIGERATION SYSTEM**

Self contained, performance rated refrigeration system Natural, environmentally safe,

high efficiency R-290 refrigerant<sup>1</sup>

Automatic, electric condensate evaporator

Expansion valve system

#### **CABINET ARCHITECTURE**

2" non-CFC polyurethane foam insulation Smooth, polished chrome door handles Cam action, lift off hinges Self-closing doors Magnetic snap in door gaskets Cylinder lock in each door Heavy duty, epoxy coated steel shelves Heavy duty pilaster strips 5" casters

#### **MODEL FEATURES**

LED interior lighting Electronic control, automatic electric defrost Will accommodate 12 x 20 pans

<sup>1</sup> R-290 refrigerant meets all federal and state regulatory requirements.

**APPROVAL:** 


### **Model Specifications**

#### **DIMENSIONAL DATA**

Net Capacity (cubic feet)	30 (850 cu l)
Width, Overall (inches)	36 1/4 (921 mm)
Depth, Overall (inches) (including handles)	35 3/8 (899 mm)
Depth (inches) (less doors)	32 (813 mm)
Depth (inches) (door open 90°)	48 1/2 (1232 mm)
Clear Door Width (inches)	12 7/8 (327 mm)
Clear Half Door Height (inches)	28 1/2 (724 mm)
Height, Overall (inches) (including 5" casters)	82 1/4 (2089 mm)
Number of Doors	4
Number of Shelves	6
Shelf Area (square feet)	24.4 (2.3 sq m)
REFRIGERANT DATA	
Condensing Unit Size (H.P.)	1/2
Capacity (BTU per hour)*	1840
ELECTRICAL DATA	
Voltage (International)	115/60/1 (220/50/1)
Feed Wires (including ground)	3
Total Amps (International)	8.9 (4.1)
Defrost Amps (International)	6.1 (3.2)
10 ft. Cord/Plug [attached] (International)	Yes (No)
SHIPPING DATA	
Height - Crated (inches)	85 1/2 (2172 mm)
Width - Crated (inches)	42 (1067 mm)
Depth - Crated (inches)	42 (1067 mm)
Volume - Crated (cubic feet)	84 (2379 cu l)
Weight Std - Crated (pounds)	445 (202 kg)
Weight SS - Crated (pounds)	505 (229 kg)
* Bating @ -15°E evanorator 90°E ambient	

\* Rating @ -15°F evaporator, 90°F ambient

Figures in parentheses reflect metric equivalents rounded to the nearest whole unit.



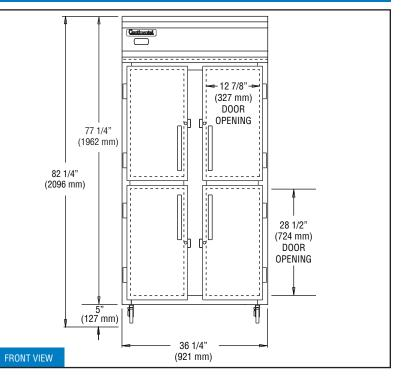
Toll-Free: 800-523-7138 Phone: 215-244-1400 Fax: 215-244-9579

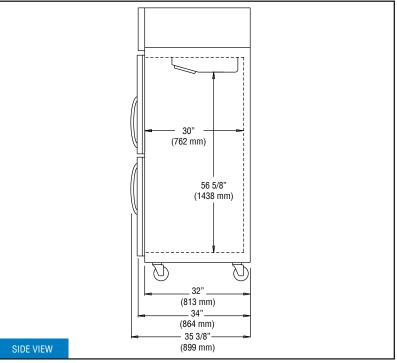
539 Dunksferry Road Bensalem, PA 19020 www.continentalrefrigerator.com





**Model Plan Views** 





**IMPORTANT NOTE:** If the cabinet is located directly against a wall and/or under a low ceiling, a minimum clearance of 12" is required on top and 3" on sides and rear.

### © Copyright 2021. Continental Refrigerator. A Division of National Refrigeration & Air Conditioning Products, Inc.