REACH-IN REFRIGERATOR

Model: 2RSEN

Natural Refrigerant R-290 Model

2-Section Slim Line Reach-In Refrigerator

2RSEN - Stainless steel front, aluminum end panels and interior

2RSENSA - Stainless steel exterior, aluminum interior

2RSENSS - Stainless steel exterior and interior

Designed to maintain NSF-7 temperatures in 100°F ambient.

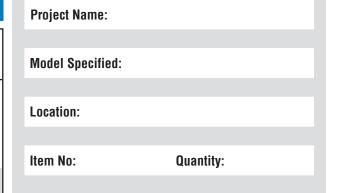


Options and Accessories

(upcharge and lead times may apply)

Stainless steel case back	Shallow depth (consult factory)	
Additional epoxy coated steel shelves	Half doors (consult factory)	
Chrome or stainless steel shelves	Rehinging of doors (consult factory)	
Adjustable legs	Correctional Facility Options	
Custom laminates	One way security screws	
Expansion valve	Locking hasp (lock not included)	
Special electrical requirements (consult factory)	Stainless steel mesh cover	
	Coverless hinges	

Consult factory for other model configurations, options and accessories



Standard Model Features

SIS #:

REFRIGERATION SYSTEM

AIA#:

Self contained, performance rated refrigeration system

Natural, environmentally safe, high efficiency R-290 refrigerant¹

Automatic, electric condensate evaporator

CABINET ARCHITECTURE

2" non-CFC polyurethane foam insulation

Smooth, polished chrome workflow door handles

Cam action, lift off hinges

Self-closing doors

Magnetic snap in Santoprene™ door gaskets

Cylinder lock in each door

Heavy duty, epoxy coated steel shelves

Heavy duty pilaster strips

5" casters

MODEL FEATURES

LED interior lighting

Electronic control, off-cycle defrost

Will accommodate 12 x 20 pans

¹ R-290 refrigerant meets all federal and state regulatory requirements.





APPROVAL:

Model Specifications

DIMENSIONAL DATA	
Net Capacity (cubic feet)	30 (850 cu I)
Width, Overall (inches)	36 1/4 (921 mm)
Depth, Overall (inches) (including handles)	35 3/8 (899 mm)
Depth (inches) (less doors)	32 (813 mm)
Depth (inches) (doors open 90°)	48 1/2 (1232 mm)
Clear Door Width (inches)	12 7/8 (327 mm)
Clear Door Height (inches)	58 5/8 (1489 mm)
Height, Overall (inches) (including 5" casters)	82 1/4 (2089 mm)
Number of Doors	2
Number of Shelves	6
Shelf Area (square feet)	24.4 (2.3 sq m)

REFRIGERANT DATA

Condensing Unit Size (H.P.)	1/3+	
Capacity (BTU per hour)*	2190	

ELECTRICAL DATA

Voltage (International)	115/60/1 (220/50/1)
Feed Wires (including ground)	3
Total Amps (International)	8.1 (4.9)
10 ft. Cord/Plug [attached] (International)	Yes (No)

SHIPPING DATA

Height - Crated (inches)	85 1/2 (2172 mm)
Width - Crated (inches)	42 (1067 mm)
Depth - Crated (inches)	42 (1067 mm)
Volume - Crated (cubic feet)	84 (2379 cu I)
Weight Std - Crated (pounds)	340 (154 kg)
Weight SS - Crated (pounds)	408 (185 kg)

* Rating @ +25°F evaporator, 90°F ambient Figures in parentheses reflect metric equivalents rounded to the nearest whole unit.



Equipped with one NEMA-5-15P Plug (varies by country)

Continental® Refrigerator

Toll-Free: 800-523-7138 Phone: 215-244-1400 Fax: 215-244-9579

539 Dunksferry Road Bensalem, PA 19020 www.continentalrefrigerator.com

Due to our continued efforts in developing innovative products, specifications subject to change without notice.

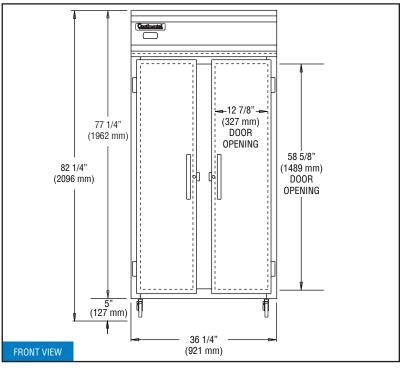


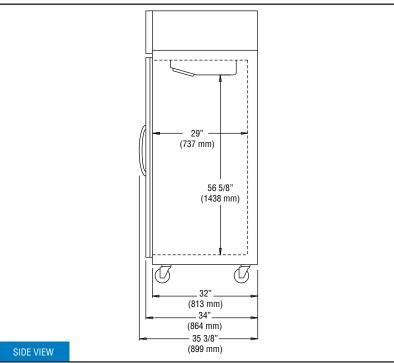




© Copyright 2021. Continental Refrigerator. A Division of National Refrigeration & Air Conditioning Products, Inc.

Model Plan Views





IMPORTANT NOTE: If the cabinet is located directly against a wall and/or under a low ceiling, a minimum clearance of 12" is required on top and 3" on sides and rear.