
REACH-IN FREEZER (0°F)

Model: D2FEN



2-Section Extra-Wide Reach-In Freezer

D2FEN - Stainless steel front, aluminum end panels and interior D2FENSA - Stainless steel exterior, aluminum interior D2FENSS - Stainless steel exterior and interior



Options and Accessories

(upcharge and lead times may apply)	
Stainless steel case back	Correctional Facility Options
Additional epoxy coated steel shelves	One way security screws
Chrome or stainless steel shelves	Locking hasp (lock not included)
Wine racks	Stainless steel mesh cover
Caster options	Coverless hinges
Universal pan slides	Special electrical requirements (consult factory)
Custom laminates	Re-hinging of doors (consult factory)

Consult factory for other model configurations, options and accessories.





Project Name:	
Model Specified:	
Location:	
Item No:	Quantity:
AIA #:	SIS #:

Standard Model Features

REFRIGERATION SYSTEM

Self contained, performance rated "plug" refrigeration system

Natural, environmentally safe, high efficiency R-290 refrigerant¹

Refrigeration system is readily accessible on top of cabinet, separate from the "food zone"

Automatic, hot gas condensate evaporator

Expansion valve system

Standard operating temperature is 0 to -5°F and can be adjusted to operate as low as -10°F in a 90°F ambient.

CABINET ARCHITECTURE

MODEL FEATURES

LED interior lighting

Electronic control, automatic electric defrost

Top and side air distribution ducts

Cabinet upper side panels and refrigeration "plug" system can be removed and reinstalled at job site

¹ R-290 refrigerant meets all federal and state regulatory requirements.

APPROVAL:

Model Specifications

DIMENSIONAL DATA 52 (1472 cu l) Net Capacity (cubic feet) Width, Overall (inches) 57 (1448 mm) Depth, Overall (inches) 35 3/8 (899 mm) (including handles) 32 (813 mm) Depth (inches) (less doors) 58 (1473 mm) Depth (inches) (doors open 90°) Clear Door Width (inches) 21 7/8 (556 mm) Clear Door Height (inches) 58 5/8 (1489 mm) Height, Overall (inches) 83 1/4 (2115 mm) (including 6" legs) 2 Number of Doors Number of Shelves 6 40.8 (3.8 sq m) Shelf Area (square feet) Tray Slide Capacity (per section) 24 (2" centers) **REFRIGERANT DATA** Condensing Unit Size (H.P.) 1 Capacity (BTU per hour)* 2470 **ELECTRICAL DATA** 115/60/1 (220/50/1) Voltage (International) Feed Wires (including ground) 3 Total Amps (International) 8.5 (5.7) 5.2 (2.6) Defrost Amps (International) 10 ft. Cord/Plug [attached] Yes (International) (No)**SHIPPING DATA** Height - Crated (inches) 85 1/2 (2172 mm) 64 (1626 mm) Width - Crated (inches) Depth - Crated (inches) 42 (1067 mm) Volume - Crated (cubic feet) 133 (3766 cu l) Weight Std - Crated (pounds) 500 (227 kg) Weight SS - Crated (pounds) 600 (273 kg)

* Rating @ -15°F evaporator, 90°F ambient

Figures in parentheses reflect metric equivalents rounded to the nearest whole unit.





Due to our continued efforts in developing innovative products, specifications subject to change without notice.



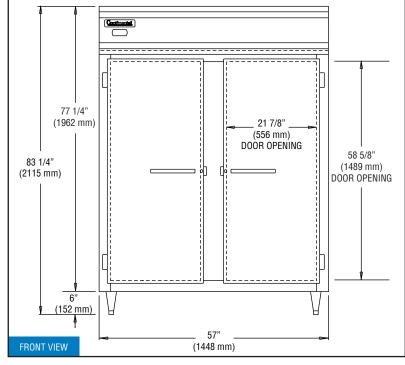


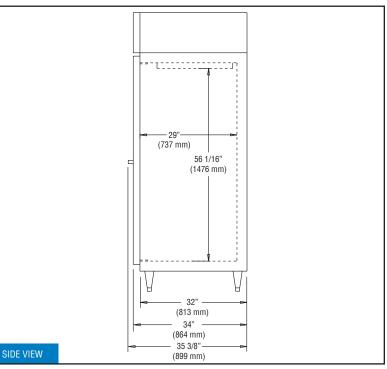
Toll-Free: 800-523-7138 Phone: 215-244-1400

Fax: 215-244-9579 539 Dunksferry Road

Bensalem, PA 19020 www.continentalrefrigerator.com

Model Plan Views





IMPORTANT NOTE: If the cabinet is located directly against a wall and/or under a low ceiling, a <u>minimum</u> clearance of 12" is required on top and 3" on sides and rear.