DESIGNER LINE REFRIGERATOR

Model: D2RESN



Natural Refrigerant R-290 Model

2-Section Extra-Wide Reach-In Refrigerator - Shallow Depth

D2RESN - Stainless steel front, aluminum end panels and interior D2RESNSA - Stainless steel exterior, aluminum interior D2RESNSS - Stainless steel exterior and interior



Options and Accessories

(upcharge and lead times may apply)		
Stainless steel case back	Correctional Facility Options	
Additional epoxy coated steel shelves	One way security screws	
Chrome or stainless steel shelves	• Locking hasp (lock not included)	
Wine rack	Stainless steel mesh cover	
Caster options	Coverless hinges	
Custom laminates	Special electrical requirements (consult factory)	
	Re-hinging of doors (consult factory)	

Consult factory for other model configurations, options and accessories.





Project Name:		
Model Specified:		
Location:		
Item No:	Quantity:	
AIA #:	SIS #:	

Standard Model Features

REFRIGERATION SYSTEM

Self contained, performance rated refrigeration system (coil in food zone)

Natural, environmentally safe, high efficiency R-290 refrigerant¹

Automatic, hot gas condensate evaporator

Expansion valve system

CABINET ARCHITECTURE

3" non-CFC polyurethane foam insulation Smooth, polished chrome workflow door handle Cam action, lift off hinges Self-closing door Magnetic snap-in Santoprene™ door gasket Cylinder lock in door Heavy duty pilaster strips Heavy duty, epoxy coated steel shelves Adjustable 6" stainless steel legs

MODEL FEATURES

LED interior lighting Electronic control, off cycle defrost

¹ R-290 refrigerant meets all federal and state regulatory requirements.

APPROVAL:

Model Specifications

DIMENSIONAL DATA 40 (1133 cu l) Net Capacity (cubic feet) Width, Overall (inches) 57 (1448 mm) Depth, Overall (inches) 29 1/4 (743 mm) (including handles) Depth (inches) (less doors) 25 7/8 (657 mm) Depth (inches) (doors open 90°) 51 1/8 (1299 mm) Clear Door Width (inches) 21 7/8 (556 mm) Clear Door Height (inches) 58 5/8 (1489 mm) Height, Overall (inches) 83 1/4 (2115 mm) (including 6" legs) 2 Number of Doors Number of Shelves 6 Shelf Area (square feet) 40.8 (3.8 sq m)

REFRIGERANT DATA

Condensing Unit Size (H.P.) 1/3+Capacity (BTU per hour)* 2560

ELECTRICAL DATA


Voltage (International)	115/60/1 (220/50/1)
Feed Wires (including ground)	3
Total Amps (International)	8.1 (4.9)
10 ft. Cord/Plug [attached] (International)	Yes (No)

SHIPPING DATA

Height - Crated (inches)	85 1/2 (2172 mm)
Width - Crated (inches)	64 (1626 mm)
Depth - Crated (inches)	42 (1067 mm)
Volume - Crated (cubic feet)	133 (3766 cu l)
Weight Std - Crated (pounds)	440 (200 kg)
Weight SS - Crated (pounds)	525 (239 kg)

* Rating @ +25°F evaporator, 90°F ambient

Figures in parentheses reflect metric equivalents rounded to the nearest whole unit.





Toll-Free: 800-523-7138 Phone: 215-244-1400 Fax: 215-244-9579

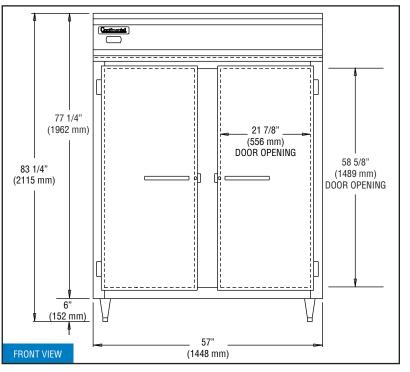
539 Dunksferry Road Bensalem, PA 19020 www.continentalrefrigerator.com

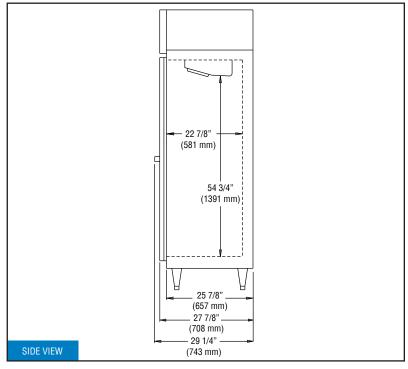
Due to our continued efforts in developing innovative products, specifications subject to change without notice.



PROUDLY DESIGNED & ASSEMBLED IN THE U.S.A







IMPORTANT NOTE: If the cabinet is located directly against a wall and/or under a low ceiling, a minimum clearance of 12" is required on top and 3" on sides and rear.

© Copyright 2020. Continental Refrigerator. A Division of National Refrigeration & Air Conditioning Products, Inc.