DESIGNER LINE SANDWICH UNIT

<u>Designer line</u>

Model: D32N12M-FB-D Natural Refrigerant R-290 Model

32" Mighty Top Sandwich Unit Refrigerator with Drawers - 12 Pans Front Breathing

Stainless steel front, top and end panels and interior.



Options and Accessories

(upcharge and lead times may apply)		
Stainless steel back	Rear mounted cutting board	
Overshelves (single or double)	Composite cutting board	
Drawer locks	Flat insulated night cover	
Crumb catcher	Vision panel lid	
	Modified pan openings	

Consult factory for other model configurations, options and accessories.

Project Name:		
Model Specified:		
Location:		
Item No:	Quantity:	
AIA #:	SIS #:	

Standard Model Features

REFRIGERATION SYSTEM

Performance rated refrigeration system Natural, environmentally safe, high efficiency R-290 refrigerant¹ Unique air flow distribution allows pan product to maintain 33° - 41°F Automatic, hot gas condensate evaporator Non-corrosive, plasticized fin evaporator coil Easily serviceable, back mounted compressor

CABINET ARCHITECTURE

2" non-CFC polyurethane foam insulation Smooth, polished chrome door handles Stainless steel roll out drawers Magnetic snap in Santoprene™ door gaskets 8" deep, full length nylon cutting board Insulated lid Completely enclosed, vented and removable case back 3 ¾" Casters

MODEL FEATURES

Electronic control, off cycle defrost
(12) ¹ / ₆ size recessed pans, 4" deep
Removable interior tub below pans
Removable interior tub below pans

¹ R-290 refrigerant meets all federal and state regulatory requirements.





APPROVAL:

Model Specifications

DIMENSIONAL DATA 9.0 (253 cu l) Net Capacity (cubic feet) 12 ¹/₆ Size Pans (4" deep) Width, Overall (inches) 32 (813 mm) Depth, Overall (inches) 35 (890 mm) (including bumpers) Depth, Cutting Board (inches) 8 (203 mm) Height, Overall (inches) 41 (1041 mm) (including 3 $\frac{3}{4}$ " casters) 2 Number of Drawers (two tier)

REFRIGERANT DATA

Condensing Unit Size (H.P.)	1/5
Capacity (BTU per hour)*	1625

ELECTRICAL DATA

Voltage (International)	115/60/1 (220/50/1)
Total Amps (International)	2.46 (1.85)
10 ft. Cord/Plug [attached] (International)	Yes (No)

SHIPPING DATA

Weight (pounds)	320 (146 kg)
Height - Crated (inches)	43 ¼ (1099 mm)
Width - Crated (inches)	40 (1016 mm)
Depth - Crated (inches)	37 ¼ (946 mm)


DRAWER PAN CONFIGURATIONS

Two Tier: (1) 12 x 20 x 6 pan per drawer

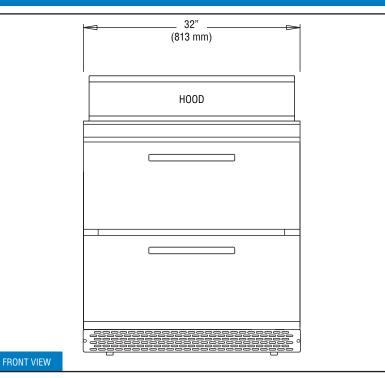
or (1) $\frac{1}{2}$ size x 6 & (2) $\frac{1}{3}$ x 6 pans per drawer

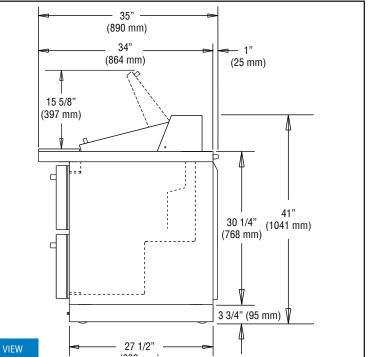
* Rating @ +25°F evaporator, 90°F ambient

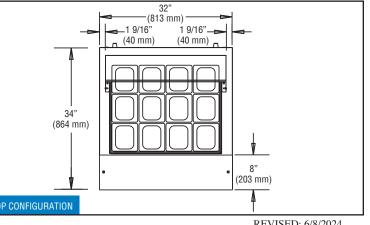
Figures in parentheses reflect metric equivalents rounded to the nearest whole unit.



Model Plan Views







REVISED: 6/8/2024