# DESIGNER LINE SANDWICH UNIT

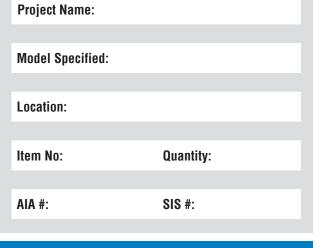
Model: D36N8

Natural Refrigerant R-290 Model



36" Standard Top Sandwich Unit Refrigerator with Solid Door - 8 Pans

Stainless steel front, top and end panels and interior.





### **Options and Accessories**

(upcharge and lead times may apply)

Stainless steel back	Casters
Overshelves (single or double)	Rear mounted cutting board
Additional epoxy coated steel shelves	Composite cutting board
Stainless steel shelves	Flat insulated night cover
Door lock	Vision panel lid
Crumb catcher	Modified pan openings
	Front breathing

 $\label{lem:consult_factory} \mbox{ for other model configurations, options and accessories.}$ 

### **Standard Model Features**

### **REFRIGERATION SYSTEM**

Performance rated refrigeration system

Natural, environmentally safe, high efficiency R-290 refrigerant<sup>1</sup>

Unique air flow distribution allows pan product to maintain 33° - 41°F

Automatic, hot gas condensate evaporator

Non-corrosive, plasticized fin evaporator coil

Easily serviceable, back mounted compressor

### **CABINET ARCHITECTURE**

2" non-CFC polyurethane foam insulation Smooth, polished chrome door handles Spring loaded, self closing doors

Magnetic snap in Santoprene™ door gaskets

Heavy duty, epoxy coated steel shelves

12" deep, full length nylon cutting board

Insulated lid

Completely enclosed, vented and removable case back

6" adjustable, stainless steel legs

### **MODEL FEATURES**

Electronic control, off cycle defrost
(8) ½ size recessed pans, 4" deep
Removable interior tub below pans
Field rehingeable doors

<sup>1</sup> R-290 refrigerant meets all federal and state regulatory requirements.





APPROVAL:

## **Model Specifications**

DIMENSIONAL DATA	
Net Capacity (cubic feet)	10.3 (292 cu l)
½ Size Pans (4" deep)	8
Width, Overall (inches)	36 (914 mm)
Depth, Overall (inches) (including handles & bumpers)	32 <sup>3</sup> ⁄16 (818 mm)
Depth, Cutting Board (inches)	12 (305 mm)
Height, Overall (inches) (including 6" legs)	43 ½ (1099 mm)
Shelf Area (square feet)	4.6 (0.4 sa m)

2

2

19 3/8 (492 mm)

26 1/4 (667 mm)

32 (813 mm)

### REFRIGERANT DATA

Number of Shelves

Number of Doors

Interior Depth (inches)

Interior Height (inches)

Interior Width (inches)

Condensing Unit Size (H.P.)	1/5
Capacity (BTU per hour)*	1625

#### **ELECTRICAL DATA**

Voltage (International)	115/60/1 (220/50/1)
Total Amps (International)	2.46 (1.85)
10 ft. Cord/Plug [attached] (International)	Yes (No)

#### **SHIPPING DATA**

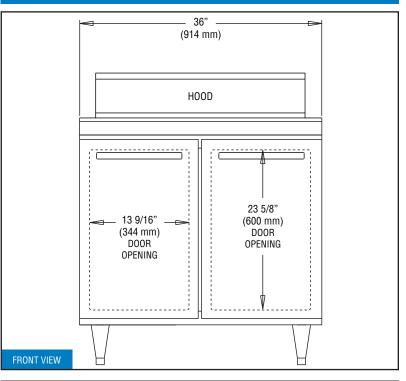
Weight (pounds)	285 (130 kg)
Height - Crated (inches)	43 ½ (1099 mm)
Width - Crated (inches)	44 (1118 mm)
Depth - Crated (inches)	37 1/4 (946 mm)

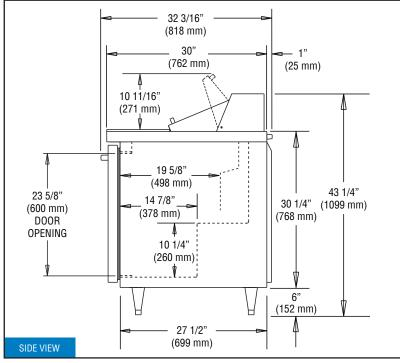
 $^{\star}$  Rating @ +25°F evaporator, 90°F ambient Figures in parentheses reflect metric equivalents rounded to the nearest whole unit.



Equipped with one NEMA-5-15P Plug (varies by country)

## **Model Plan Views**











© Copyright 2021. Continental Refrigerator.

A Division of National Refrigeration & Air Conditioning Products, Inc.

