DESIGNER LINE SANDWICH UNIT

Model: D48N10C

Natural Refrigerant R-290 Model



48" Cutting Top Sandwich Unit Refrigerator with Solid Door - 10 Pans

Stainless steel front, top and end panels and interior.



Continental

Options and Accessories

(upcharge and lead times may apply)

Stainless steel back	Casters	
Overshelves (single or double)	Rear mounted cutting board	
Additional epoxy coated steel shelves	Composite cutting board	
Stainless steel shelves	Flat insulated night cover	
Door lock	Vision panel lid	
Drawers in lieu of doors**	Modified pan openings	
	Front breathing	

Consult factory for other model configurations, options and accessories.

**Two-Tier Drawers Accommodate: (1) 12 x 18 x 6 pan per drawer OR

(1) 1/2 x 6 AND (1) 1/3 x 6 pans per drawer

Standard Model Features

REFRIGERATION SYSTEM

Performance rated refrigeration system

Natural, environmentally safe, high efficiency R-290 refrigerant¹

Unique air flow distribution allows pan product to maintain 33° - 41°F

Automatic, hot gas condensate evaporator

Non-corrosive, plasticized fin evaporator coil

Expansion valve system

Easily serviceable, back mounted compressor

CABINET ARCHITECTURE

2" non-CFC polyurethane foam insulation

Smooth, polished chrome door handles

Spring loaded, self closing doors

Magnetic snap in Santoprene™ door gaskets

Heavy duty, epoxy coated steel shelves

19" deep, full length nylon cutting board

Insulated lid

Completely enclosed, vented and removable case back

6" adjustable, stainless steel legs

MODEL FEATURES

Electronic control, off cycle defrost

(10) 1/6 size recessed pans, 4" deep

Removable interior tub below pans

Field rehingeable doors

¹ R-290 refrigerant meets all federal and state regulatory requirements.





APPROVAL:

Model Specifications

13.4 (379 cu l)

Net Capacity (cubic feet)	

1/6 Size Pans (4" deep)	10
Width, Overall (inches)	48 (1219 mm)

Depth, Overall (inches)
(including cutting board & bumpers)

Depth, Cutting Board (inches)

19 (483 mm)

Height, Overall (inches) 43 ½ (1099 mm)

Shelf Area (square feet) 6.8 (0.6 sq m)

Number of Shelves 2

Number of Doors 2

Interior Depth (inches)

See Drawing

Interior Height (inches)

26 ½ (667 mm)

Interior Width (inches) 44 (1118 mm)

REFRIGERANT DATA

Condensing Unit Size (H.P.)	1/4
Capacity (BTU per hour)*	1940

ELECTRICAL DATA

Voltage (International)	115/60/1 (220/50/1)
Total Amps (International)	4.8 (2.7)
10 ft. Cord/Plug [attached] (International)	Yes (No)

SHIPPING DATA

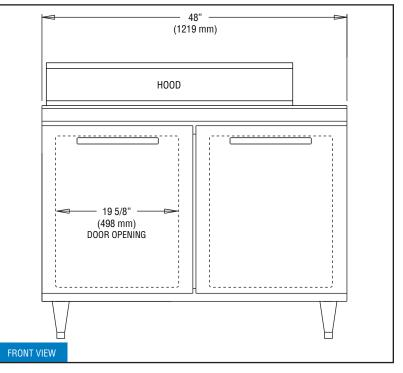
Weight (pounds)	325 (148 kg)
Height - Crated (inches)	43 1/4 (1099 mm)
Width - Crated (inches)	56 (1422 mm)
Depth - Crated (inches)	37 ½ (946 mm)

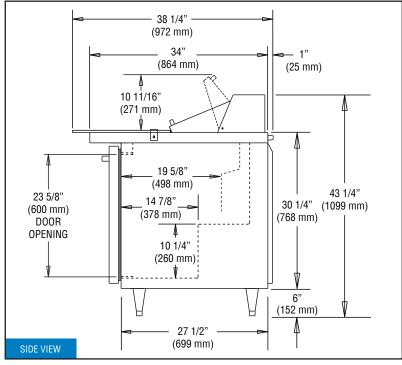
* Rating @ +25°F evaporator, 90°F ambient Figures in parentheses reflect metric equivalents rounded to the nearest whole unit.

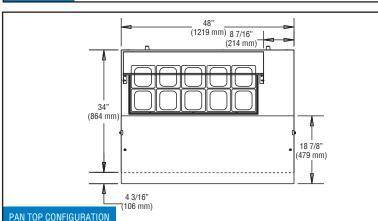


Equipped with one NEMA-5-15P Plug (varies by country)

Model Plan Views









Toll-Free: 800-523-7138 Phone: 215-244-1400 Fax: 215-244-9579

539 Dunksferry Road Bensalem, PA 19020 www.continentalrefrigerator.com

Due to our continued efforts in developing innovative products, specifications subject to change without notice.







 $\@$ Copyright 2021. Continental Refrigerator. A Division of National Refrigeration & Air Conditioning Products, Inc.