# DESIGNER LINE BASE MODEL

# Model: DFA60NSS



#### Natural Refrigerant R-290 Model

# 60" Base Worktop Freezer with Solid Doors

Heavy gauge #300 Series stainless steel top, stainless steel front, end panels and interior, galvanized steel rear and grill.



### **Options and Accessories**

| (upcharge and lead times may apply)   |   |  |
|---------------------------------------|---|--|
| Pan slides (large section only)       | Different size casters                                    |  |
| Stainless steel back                  | Door locks  |  |
| Additional epoxy coated steel shelves | Front breathing   |  |
| Stainless steel shelves               | Compressor left (standard on right                        |  |
| Overshelves (single or double)        | Drawers in lieu of doors**                                |  |
|                                       | Drawer in lieu of door section above the condensing unit* |  |

Consult factory for other model configurations, options and accessories.

\*Drawer section above condensing unit holds (1)  $12 \times 20 \times 6$  pan.

\*\*Two tier (larger section): (2) 12x20x6 pans per drawer

\*\*Two Narrow: (1) 12x20x6 pan per drawer





| Project Name:    |           |  |
|------------------|-----------|--|
|                  |           |  |
| Model Specified: |           |  |
|                  |           |  |
| Location:        |           |  |
|                  |           |  |
| Item No:         | Quantity: |  |
|                  |           |  |
| AIA #:           | SIS #:    |  |

## **Standard Model Features**

#### **REFRIGERATION SYSTEM**

| Performance rated refrigeration system  |
|---|
| Natural, environmentally safe,<br>high efficiency R-290 refrigerant <sup>1</sup>  |
| Unique forced air design utilizes fans (approx. every 12") across the entire back of unit for even distribution of cold |
| Automatic, hot gas condensate evaporator  |
| Non-corrosive, plasticized fin evaporator coil  |
| Easily serviceable, slide-out condensing unit   |
| Expansion valve system  |
|   |

#### **CABINET ARCHITECTURE**

| 2" non-CFC polyurethane foam insulation                        |
|--|
| Smooth, polished chrome door handles                           |
| Spring loaded, self closing doors                              |
| Magnetic, snap in Santoprene™ door gaskets                     |
| Heavy duty, epoxy coated steel shelves                         |
| Completely enclosed, vented and removable rear and side grills |
| 6" adjustable stainless steel legs                             |
|  |

#### **MODEL FEATURES**

Electronic control, automatic electric defrost Refrigerated section with door above the condensing unit Field rehingeable doors

<sup>1</sup> R-290 refrigerant meets all federal and state regulatory requirements.

<u>NOTE</u>: DFA60 models come standard with a door over the condensing unit, a smaller width door (left section) and larger width door (center section). A drawer over the condensing unit is an option. The option of having the door/drawers located in the opposite sections <u>MUST</u> be indicated at the time of ordering.

APPROVAL:

## **Model Specifications**

#### **DIMENSIONAL DATA**

| Net Capacity (cubic feet)                                | 19 (538 cu l)                |
|--|------------------------------|
| Width, Overall (inches)                                  | 60 (1524 mm)                 |
| Depth, Overall (inches)<br>(including handles & bumpers) | 36 <sup>5</sup> ⁄16 (922 mm) |
| Height, Overall (inches)<br>(including 6" legs)          | 41 ½ (1054 mm)               |
| Shelf Area (square feet)                                 | 7.1 (0.7 sq m)               |
| Number of Shelves  | 4                            |
| Number of Full Doors                                     | 2                            |
| Number of Half Doors                                     | 1                            |
| Interior Depth (inches)                                  | 30 (762 mm)                  |
| Interior Height (inches)                                 | 26 (660 mm)                  |
| Interior Height (inches)<br>(above condenser)            | 12 ½ (318 mm)                |
| Interior Width (inches)                                  | 56 (1422 mm)                 |
|  |                              |

#### **REFRIGERANT DATA**

| Condensing Unit Size (H.P.) |  |
|-----------------------------|--|
| Capacity (BTU per hour)*    |  |

#### **ELECTRICAL DATA**

| Voltage (International)                        | 115/60/1 (220/50/1) |
|--|---------------------|
| Total Amps (International)                     | 7.0 (4.2)           |
| Defrost Amps (International)                   | 9.1 (4.8)           |
| 10 ft. Cord/Plug [attached]<br>(International) | Yes<br>(No)         |

 $1/_{2}$ 


2180

#### **SHIPPING DATA**

| Weight (pounds)          | 400 (182 kg)   |
|--------------------------|----------------|
| Height - Crated (inches) | 43 ¾ (1111 mm) |
| Width - Crated (inches)  | 62 (1575 mm)   |
| Depth - Crated (inches)  | 47 (1194 mm)   |

\* Rating @ +25°F evaporator, 90°F ambient

Figures in parentheses reflect metric equivalents rounded to the nearest whole unit.





Due to our continued efforts in developing innovative products, specifications subject to change without notice.



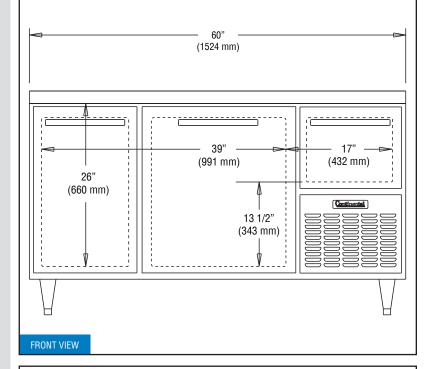
Toll-Free: 800-523-7138 Phone: 215-244-1400

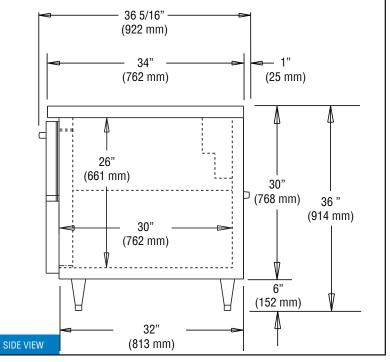
www.continentalrefrigerator.com

Fax: 215-244-9579 539 Dunksferry Road Bensalem, PA 19020



**Model Plan Views** 





**IMPORTANT NOTE:** If the cabinet is located directly against a wall, a <u>minimum clearance of 3" is required</u> on sides, front and rear.