DESIGNER LINE BASE MODEL

<u>Jesigner line</u>

Model: DRA68NSSBS



68" Base Worktop Refrigerator with Solid Doors and 51/2" Backsplash

ENERGY STAR[®] Qualified Commercial Refrigerator

Heavy gauge #300 Series stainless steel top, stainless steel front, end panels and interior, galvanized steel rear and grill.

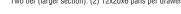


Options and Accessories

(upcharge and lead times may apply)		
Pan slides	Different size casters	
Stainless steel back	Door locks	
Additional epoxy coated steel shelves	Front breathing	
Stainless steel shelves	Compressor left (standard on right	
Overshelves (single or double)	Drawers in lieu of doors**	
	Drawer in lieu of door section above the condensing unit*	

Consult factory for other model configurations, options and accessories. *Drawer section above condensing unit holds (1) 12 x 20 x 6 pan.

**Two tier (larger section): (2) 12x20x6 pans per drawer







Project Name:		
Model Specified:		
•		
Location:		
Location.		
Item No:	Quantity:	
AIA #:	SIS #:	

Standard Model Features

REFRIGERATION SYSTEM

Performance rated refrigeration system Natural, environmentally safe, high efficiency R-290 refrigerant¹ Unique forced air design utilizes fans (approx. every 12") across the entire back of unit for even distribution of cold Automatic, hot gas condensate evaporator Non-corrosive, plasticized fin evaporator coil Easily serviceable, back mounted compressor Expansion valve system

CABINET ARCHITECTURE

2" non-CFC polyurethane foam insulation
Smooth, polished chrome door handles
Spring loaded, self closing doors
Magnetic snap in Santoprene™ door gaskets
Heavy duty, epoxy coated steel shelves
Completely enclosed, vented and removable rear and side grills
6" adjustable stainless steel legs

MODEL FEATURES

Electronic control, off-cycle defrost Refrigerated section with door above the condensing unit Field rehingeable doors

¹ R-290 refrigerant meets all federal and state regulatory requirements.

NOTE: Models come standard with a door over the condensing unit. A drawer over the condensing unit is an option.

APPROVAL:

Model Specifications

DIMENSIONAL DATA

Net Capacity (cubic feet)	22 (623 cu l)
Width, Overall (inches)	68 (1727 mm)
Depth, Overall (inches) (including handles & bumpers)	36 5⁄16 (922 mm)
Height, Overall (inches) (including 6" legs)	41 ½ (1054 mm)
Shelf Area (square feet)	9.8 (0.9 sq m)
Number of Shelves	4
Number of Full Doors	2
Number of Half Doors	1
Interior Depth (inches)	30 (762 mm)
Interior Height (inches)	26 (660 mm)
Interior Height (inches) (above condenser)	12 ½ (318 mm)
Interior Width (inches)	64 (1626 mm)

REFRIGERANT DATA

Condensing	Unit Size (H.P.)

Capacity (BTU per	hour)*

ELECTRICAL DATA

Voltage (International)	115/60/1 (220/50/1)
Total Amps (International)	4.8 (3.3)
10 ft. Cord/Plug [attached] (International)	Yes (No)

1⁄4+


4220

SHIPPING DATA

Weight (pounds)	430 (196 kg)
Height - Crated (inches)	43 ¾ (1111 mm)
Width - Crated (inches)	70 (1778 mm)
Depth - Crated (inches)	47 (1194 mm)

* Rating @ +25°F evaporator, 90°F ambient

Figures in parentheses reflect metric equivalents rounded to the nearest whole unit.





Due to our continued efforts in developing innovative products, specifications subject to change without notice.





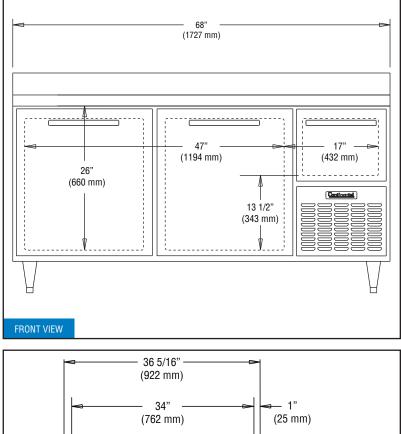
PROUDLY DESIGNED & ASSEMBLED IN THE U.S.A.

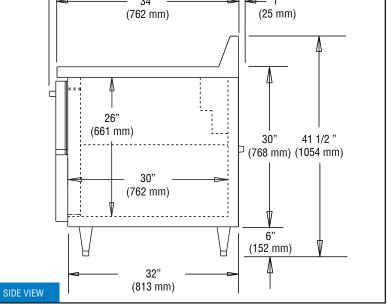
539 Dunksferry Road Bensalem, PA 19020 www.continentalrefrigerator.com

Toll-Free: 800-523-7138 Phone: 215-244-1400

Fax: 215-244-9579

Model Plan Views





IMPORTANT NOTE: If the cabinet is located directly against a wall, a <u>minimum clearance of 3" is required</u> on sides, front and rear.