DESIGNER LINE BASE MODEL

Model: DRA93NSSBS-D Natural Refrigerant R-290 Model



93" Base Worktop Refrigerator with Drawers and 5½" Backsplash

Heavy gauge #300 Series stainless steel top, stainless steel front, end panels and interior, galvanized steel rear and grill.



Options and Accessories

(upcharge and lead times may apply)	
Stainless steel back	Different size casters
Overshelves (single or double)	Door locks
Drawer in lieu of door section above the condensing unit*	Front breathing
	Compressor left (standard on right)

Consult factory for other model configurations, options and accessories. *Drawer section above condensing unit holds (1) $12 \times 20 \times 6$ pan.

Continental® Refrigerator



Project Name:	
Model Specified:	
Location:	
Item No:	Quantity:
AIA #:	SIS #:

Standard Model Features

REFRIGERATION SYSTEM

Performance rated refrigeration system Natural, environmentally safe, high efficiency R-290 refrigerant¹ Unique forced air design utilizes fans (approx. every 12") across the entire back of unit for even distribution of cold Automatic, hot gas condensate evaporator Non-corrosive, plasticized fin evaporator coil Easily serviceable, back mounted compressor Expansion valve system

CABINET ARCHITECTURE

2" non-CFC polyurethane foam insulation Smooth, polished chrome drawer/door handles Spring loaded, self closing door (over condensing unit) Magnetic snap in Santoprene™ drawer/door gaskets Stainless steel roll out drawers Completely enclosed, vented and removable rear and side grills 6" adjustable stainless steel legs

MODEL FEATURES

Electronic control, off-cycle defrost Refrigerated section with door above the condensing unit Field rehingeable door (over condensing unit)

. . . .

¹ R-290 refrigerant meets all federal and state regulatory requirements.

<u>NOTE</u>: Models come standard with a door over the condensing unit. A drawer over the condensing unit is an option.

APPROVAL:

Model Specifications

DIMENSIONAL DATA

Net Capacity (cubic feet)	32 (906 cu l)
Width, Overall (inches)	93 (2362 mm)
Depth, Overall (inches) (including handles & bumpers)	36 ⁵ ⁄16 (922 mm)
Height, Overall (inches) (including 6" legs)	41 ½ (1054 mm)
Number of Drawers	6
Number of Half Doors	1
Interior Depth (inches) (above condenser)	30 (762 mm)
Interior Height (inches) (above condenser)	12 ½ (318 mm)
Interior Width (inches) (above condenser)	17 (432 mm)

REFRIGERANT DATA

Condensing Unit Size (H.P.)	1⁄4+
Capacity (BTU per hour)*	5260

ELECTRICAL DATA

Voltage (International)	115/60/1 (220/50/1)
Total Amps (International)	5.1 (3.4)
10 ft. Cord/Plug [attached] (International)	Yes (No)


SHIPPING DATA

Weight (pounds)	705 (320 kg)
Height - Crated (inches)	43 ¾ (1111 mm)
Width - Crated (inches)	95 (2413 mm)
Depth - Crated (inches)	47 (1194 mm)

DRAWER PAN CONFIGURATIONS

Two Tier: (2) 12 x 20 x 6 pans per drawer

* Rating @ +25°F evaporator, 90°F ambient Figures in parentheses reflect metric equivalents rounded to the nearest whole unit.





Due to our continued efforts in developing innovative products, specifications subject to change without notice.





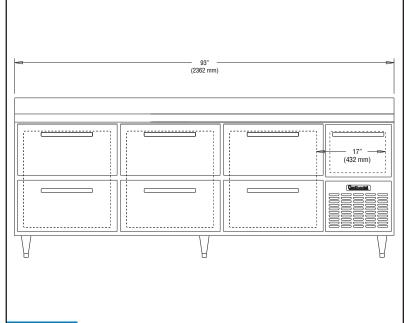
DESIGNED & ASSEMBLED IN THE U.S.A.

Toll-Free: 800-523-7138 Phone: 215-244-1400

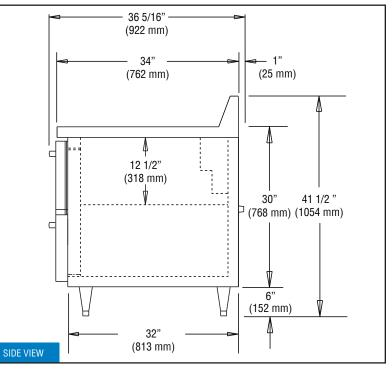
539 Dunksferry Road Bensalem, PA 19020 www.continentalrefrigerator.com

Fax: 215-244-9579





FRONT VIEW



IMPORTANT NOTE: If the cabinet is located directly against a wall, a minimum clearance of 3" is required on sides, front and rear.

NSF