SHALLOW DEPTH BASE MODEL SANDWICH UNIT

Model: RA93SN12-D

Natural Refrigerant R-290 Model

93" Shallow Depth Base Model Sandwich Unit with Drawers - 12 Pans

Heavy gauge #300 series stainless steel top, stainless steel front and end panels, galvanized steel rear and grills and aluminum interior.



Options and Accessories

(upcharge and lead times may apply)				
Stainless steel interior	Flat lid			
Stainless steel back	Vision panel lid			
Overshelves (single or double)	Door & drawer locks			
Adjustable legs	Front breathing			
Rear mounted cutting board	Compressor left (standard on right)			
Composite cutting board	Drawer in lieu of door section above condensing unit*			

Consult factory for other model configurations, options and accessories. *Drawer section above condensing unit holds (4) 1/6 pans





Project Name:		
Model Specified:		
Location:		
Item No:	Quantity:	
AIA #:	SIS #:	

Standard Model Features

REFRIGERATION SYSTEM

Performance rated refrigeration system Natural, environmentally safe, high efficiency R-290 refrigerant¹ Unique forced air design utilizes fans (approx. every 12") across the entire back of unit for even distribution of cold Automatic, hot gas condensate evaporator Non-corrosive, plasticized fin evaporator coil Easily serviceable, slide out condensing unit Expansion valve system

CABINET ARCHITECTURE

MODEL FEATURES

Refrigerated section with door above the condensing unit

(12) 1/6 size recessed pans, 4" deep

Electronic control, off-cycle defrost

Field rehingeable door over condensing unit

¹ R-290 refrigerant meets all federal and state regulatory requirements.

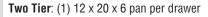
NOTE: Models come standard with a door above the condensing unit. A drawer above the condensing unit is an option.

APPROVAL:

Model Specifications

710	ACM (DAT	Λ.
יווע	/ = K (SIUN	ALI	UA I I	-

DIMENSIONAL DATA	
Net Capacity (cubic feet)	25.6 (725 cu l)
1/6 Size Pans (4" deep)	12
Width, Overall (inches)	93 (2362 mm)
Depth, Overall (inches) (including handles & bumpers)	31 (764 mm)
Depth, Cutting Board (inches)	10 (254 mm)
Height, Overall (inches) (including 5" casters)	42 (1067 mm)
Number of Drawers	6
Number of Half Doors	1
Interior Depth (inches) (above condenser)	24 (610 mm)
Interior Height (inches) (above condenser)	12 1/2 (318 mm)
REFRIGERANT DATA	
Condensing Unit Size (H.P.)	1/3+
Capacity (BTU per hour)*	2600
ELECTRICAL DATA	
Voltage (International)	115/60/1 (220/50/1)
Total Amps (International)	6.1 (4.1)
10 ft. Cord/Plug [attached] (International)	Yes (No)
SHIPPING DATA	
Weight (pounds)	480 (274 kg)
Height - Crated (inches)	43 3/4 (1111 mm)
Width - Crated (inches)	95 (2413 mm)
Depth - Crated (inches)	47 (1194 mm)
DRAWER PAN CONFIGURATIONS	



* Rating @ +25°F evaporator, 90°F ambient

Figures in parentheses reflect metric equivalents rounded to the nearest whole unit.



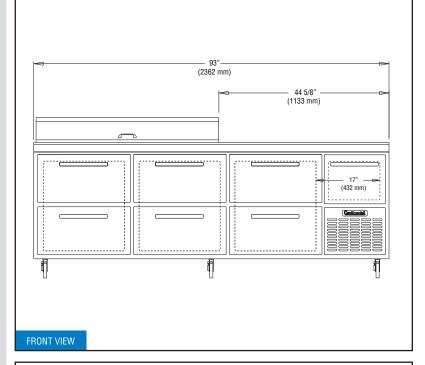
Due to our continued efforts in developing innovative products, specifications subject to change without notice.

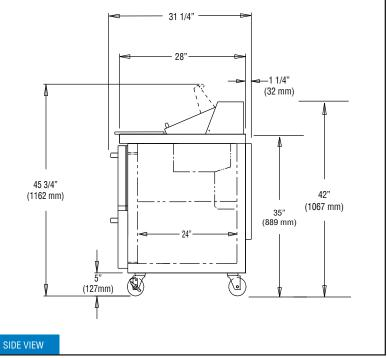


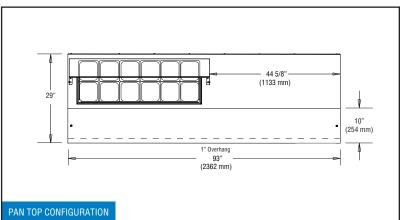
PROUDLY DESIGNED & ASSEMBLED IN THE U.S.A.

© Copyright 2021. Continental Refrigerator. A Division of National Refrigeration & Air Conditioning Products, Inc.

Model Plan Views







REVISED: 2/9/24