WORKTOP REFRIGERATOR

Model: SW36N

Natural Refrigerant R-290 Model

36" Worktop Refrigerator with Solid Doors

ENERGY STAR[®] Qualified Commercial Refrigerator

Stainless steel front, top and end panels, aluminum back and interior.



Options and Accessories

(upcharge and lead times may apply)		
Stainless steel interior	Different caster sizes	
Stainless steel back	Adjustable legs	
Additional epoxy coated steel shelves	Door locks	
Stainless steel shelves	Special electrical requirements (consult factory)	
Overshelves (single or double)		

Consult factory for other model configurations, options and accessories.





Project Name:	
Model Specified:	
Location:	
Item No:	Quantity:
AIA #:	SIS #:

Standard Model Features

REFRIGERATION SYSTEM

Performance rated refrigeration system Natural, environmentally safe, high efficiency R-290 refrigerant¹ Automatic, hot gas condensate evaporator Non-corrosive, plasticized fin evaporator coil Easily serviceable, back mounted compressor

CABINET ARCHITECTURE

2" non-CFC polyurethane foam insulation Smooth, polished chrome door handles Spring loaded, self closing doors Magnetic snap in Santoprene™ door gaskets Heavy duty, epoxy coated steel shelves Completely enclosed, vented and removable case back 5" casters

MODEL FEATURES

Field rehingeable doors Electronic control, off-cycle defrost

¹ R-290 refrigerant meets all federal and state regulatory requirements.

APPROVAL:

Model Specifications

Model Plan Views

DIMENSIONAL DATA	
Net Capacity (cubic feet)	10.3 (292 cu l)
Width, Overall (inches)	36 (914 mm)
Depth, Overall (inches) (including handles & bumpers)	32 (818 mm)
Height, Overall (inches) (including 5" casters)	35 (895 mm)
Shelf Area (square feet)	4.6 (0.4 sq m)
Number of Shelves	2
Number of Doors	2
Interior Depth (inches)	See Drawing
Interior Height (inches)	26 1/4 (667 mm)
Interior Width (inches)	32 (813 mm)

REFRIGERANT DATA

Condensing Unit Size (H.P.)	1/5	
Capacity (BTU per hour)*	1625	
* Rating @ +25°F evaporator, 90°F ambient		


ELECTRICAL DATA

Voltage (International)	115/60/1 (220/50/1)
Total Amps (International)	2.5 (2.2)
10 ft. Cord/Plug [attached] (International)	Yes (No)

SHIPPING DATA

Weight (pounds)	235 (107 kg)
Height - Crated (inches)	43 1/4 (1099 mm)
Width - Crated (inches)	44 (1118 mm)
Depth - Crated (inches)	37 1/4 (946 mm)

Figures in parentheses reflect metric equivalents rounded to the nearest whole unit





Due to our continued efforts in developing innovative products, specifications subject to change without notice.



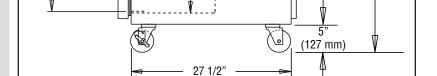


DESIGNED & ASSEMBLED

www.continentalrefrigerator.com

Toll-Free: 800-523-7138 Phone: 215-244-1400

Fax: 215-244-9579 539 Dunksferry Road Bensalem, PA 19020



SIDE VIEW

23 5/8"

(600 mm)

DOOR

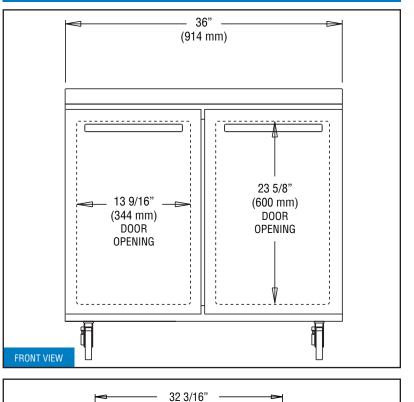
OPENING

IMPORTANT NOTE: If the cabinet is located directly against a wall, a minimum clearance of 3" is required on sides, front and rear.

(699 mm)



ISF



(818 mm)

30"

(762 mm)

19 5/8" (498 mm)

10 1/4" (260 mm)

14 7/8"

(378 mm)

1"

(25 mm)

35 1/4"

(768 mm) (895 mm)

1

30 1/4"