# WORKTOP REFRIGERATOR

### Model: SW48N-FB-D

Natural Refrigerant R-290 Model

## 48" Worktop Refrigerator with Drawers - Front Breathing

Stainless steel front, top and end panels, aluminum back and interior.



### **Options and Accessories**

(upcharge and lead times may apply)		
Stainless steel interior	Drawer locks	
Stainless steel back	Special electrical requirements (consult factory)	
Overshelves (single or double)		

 Project Name:

 Model Specified:

 Location:

 Item No:
 Quantity:

 AIA #:
 SIS #:

## **Standard Model Features**

#### **REFRIGERATION SYSTEM**

Performance rated refrigeration system Natural, environmentally safe, high efficiency R-290 refrigerant<sup>1</sup> Automatic, hot gas condensate evaporator Non-corrosive, plasticized fin evaporator coil Easily serviceable, back mounted compressor

#### **CABINET ARCHITECTURE**

2" non-CFC polyurethane foam insulation Smooth, polished chrome drawer handles Stainless steel roll out drawers Magnetic snap in Santoprene™ drawer gaskets Completely enclosed, vented and removable case back 3 3/4" casters

#### **MODEL FEATURES**

Electronic control, off cycle defrost

<sup>1</sup> R-290 refrigerant meets all federal and state regulatory requirements.

Front breathers are a unique, field assembled, bottom mounted ventilation system designed to allow cabinets to be flush against a wall or built into a counter to conserve space.

Consult factory for other model configurations, options and accessories.





**APPROVAL:** 

## **Model Specifications**

DIMENSIONAL DATA	
Net Capacity (cubic feet)	13.4 (379 cu l)
Width, Overall (inches)	48 (1219 mm)
Depth, Overall (inches) (including handles & bumpers)	32 3/16 (818 mm)
Height, Overall (inches) (including 3 $3/4$ " casters)	34 (864 mm)
Number of Drawers (two tier)	4

#### **REFRIGERANT DATA**

Condensing Unit Size (H.P.)	1/5
Capacity (BTU per hour)*	1625

#### **ELECTRICAL DATA**

Voltage (International)	115/60/1 (220/50/1)
Total Amps (International)	2.5 (2.2)
10 ft. Cord/Plug [attached] (International)	Yes (No)

#### **SHIPPING DATA**


Weight (pounds)	364 (165 kg)
Height - Crated (inches)	42 (1067 mm)
Width - Crated (inches)	56 (1422 mm)
Depth - Crated (inches)	37 1/4 (946 mm)

#### **DRAWER PAN CONFIGURATIONS**

Two Tier: (1) 12 x 18 x 6 pan per drawer or (1) 1/2 size x 6 & (1) 1/3 x 6 pans per drawer

\* Rating @ +25°F evaporator, 90°F ambient

Figures in parentheses reflect metric equivalents rounded to the nearest whole unit.





Due to our continued efforts in developing innovative products, specifications subject to change without notice.



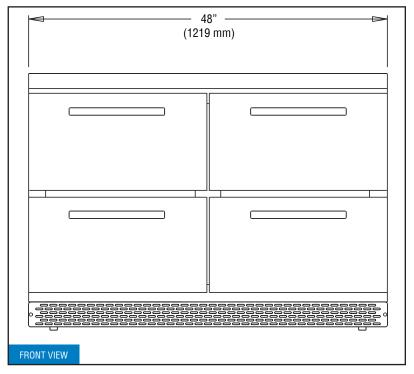


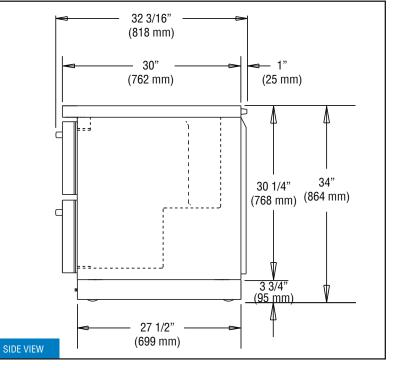
DESIGNED & ASSEMBLED IN THE U.S.A.

Toll-Free: 800-523-7138 Phone: 215-244-1400

www.continentalrefrigerator.com

Fax: 215-244-9579 539 Dunksferry Road Bensalem, PA 19020 **Model Plan Views** 





NOTE: For proper operation, the area under and in front of the cabinet must not be obstructed in any way.