# SANDWICH UNIT REFRIGERATOR

## Model: SW48N12M

Natural Refrigerant R-290 Model

# 48" Mighty Top Sandwich Unit Refrigerator with Solid Door - 12 Pans

Stainless steel front, top and end panels, aluminum back and interior.



### **Options and Accessories**

(upcharge and lead times may apply)	
Stainless steel interior	Flat lid
Stainless steel back	Vision panel lid
Additional epoxy coated steel shelves	Door locks
Stainless steel shelves	Front breathing
Overshelves (single or double)	Rear mounted cutting board
Adjustable legs	Composite cutting board
Optional caster sizes	Crumb catcher
Drawers in lieu of door(s)*	Modified pan opening

Consult factory for other model configurations, options and accessories. \*Drawers hold (1) 1/2 x 6 and (1) 1/3 x 6 size pans per drawer





Project Name:		
Model Specified:		
Location:		
Item No:	Quantity:	
AIA #:	SIS #:	

## **Standard Model Features**

#### **REFRIGERATION SYSTEM**

Performance rated refrigeration system
Natural, environmentally safe, high efficiency R-290 refrigerant <sup>1</sup>
Unique air flow distribution allows pan product to maintain 33° - 41°F
Automatic, hot gas condensate evaporator
Non-corrosive, plasticized fin evaporator coil
Easily serviceable, back mounted compressor
Expansion valve system

### CABINET ARCHITECTURE

2" non-CFC polyurethane foam insulation		
Smooth, polished chrome door handles		
Spring loaded, self closing doors		
Magnetic snap in Santoprene™ door gaskets		
Heavy duty, epoxy coated steel shelves		
8" deep, full length nylon cutting board		
Insulated lid		
Completely enclosed, vented and removable case back		
5" casters		

#### **MODEL FEATURES**

(12) 1/6 size recessed pans, 4" deep
Removable interior tub below pans
Electronic control, off-cycle defrost
Field rehingeable doors

<sup>1</sup> R-290 refrigerant meets all federal and state regulatory requirements.

APPROVAL:

### **Model Specifications**

# Model Plan Views

DIMENSIONAL DATA	
Net Capacity (cubic feet)	13.4 (379 cu l)
1/6 Size Pans (4" deep)	12
Width, Overall (inches)	48 (1219 mm)
Depth, Overall (inches) (including bumpers)	35 (890 mm)
Depth, Cutting Board (inches)	8 (203 mm)
Height, Overall (inches) (including 5" casters)	42 1/4 (1073 mm)
Shelf Area (square feet)	6.8 (0.6 sq m)
Number of Shelves	2
Number of Doors	2
Interior Depth (inches)	See Drawing
Interior Height (inches)	26 1/4 (667 mm)
Interior Width (inches)	44 (1118 mm)

### **REFRIGERANT DATA**

Condensing Unit Size (H.P.)	
Capacity (BTU per hour)*	

### **ELECTRICAL DATA**

Voltage (International)	115/60/1 (220/50/1)
Total Amps (International)	4.8 (2.7)
10 ft. Cord/Plug [attached] (International)	Yes (No)

1/4

1940

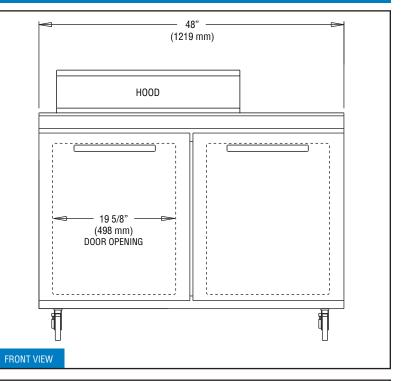
#### **SHIPPING DATA**

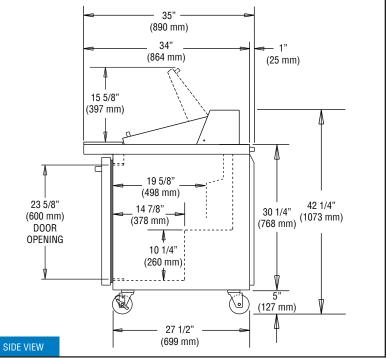
Weight (pounds)	320 (146 kg)
Height - Crated (inches)	43 1/4 (1099 mm)
Width - Crated (inches)	56 (1422 mm)
Depth - Crated (inches)	37 1/4 (946 mm)

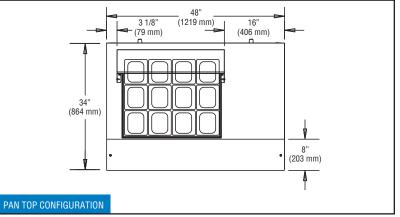
\* Rating @ +25°F evaporator, 90°F ambient

Figures in parentheses reflect metric equivalents rounded to the nearest whole unit.









REVISED: 3/12/24